Santa Clara Montessori 1041 & 1075 El Camino Real Santa Clara, CA 95050 **INTERIOR REMODEL & PARKING LOT STRIPING**

1. All construction work shall comply with the all applicable federal, state, and local codes, laws, and regulations. In case of conflicts the most restrictive shall apply. The Contractor shall immediately notify the Architect of any conflicts in the drawings

GENERAL NOTES

- or specifications with these regulations and ordinances.
- Contractor shall verify existing conditions and dimensions at job site.
 Report all discrepancies to the Architect prior to proceeding with the work.
 Verify locations of all utility lines, conduits, surface or subsurface structures, etc.,
 of any nature that may be affected by the work before starting the work.
- Should any of the above items be disturbed, disconnected, or damaged during he work, bear all expenses of whatever nature arising from such disturbance of
- the replacement or repair thereof, and replace or repair such items as required. Contractor shall do all demolition work as required to prepare the space for new
- molition shall be done in a safe, orderly manner without damage to other parts of the premises or adjacent properties. Any resulting damage or loss shall be
- corrected or replaced by the Contractor at no cost to the Owner. All demolished/ removed items shall be disposed of by the Contractor unless otherwise directed by the Owner. Verify with the Owner on Items to be saved and stored. All removed items to be saved for reuse shall be handled with care.
- Cut all demolition to a straight neat line at remaining existing condition Protruding objects on all surfaces shall be removed, and the area filled
- Floor and existing/ new walls to be ready for new finish installation and application.
- All surfaces shall be cleared and free of debris and adhesive.

 10. Contractor shall protect new or existing work, equipment, materials, and finishes.

 Damaged items shall be repaired or replaced at the expense of the Contractor.
- 11. Patch and repair any damage or disturbed areas to match adjacent construction,
- 12. Contractor shall, at all times during the course of the work, keep the construction area, the Owner's premises, including streets and other areas used by the Contractor, clean and free from accumulation of waste materials and rubbish. Contractor shall provide dust control measures as required.
- At completion of the work, removed from the building and the premises all surplus materials and debris, and clean up throrughly to the Owner's satisfaction.
 All dimensions shown on floor plan are to face of finish, unless otherwise noted.
- 15. All construction equipment, supplies and debris shall be stored on the project site

PROJECT DIRECTORY

720 Warren Street Redwood City, CA 94063 650.399.6117

doctoriohnshan12@att.net E-Mail:

TENANT:

Kyungmi Gu 1041 Fl Camino Real Santa Clara, CA 95050 408 508 8057 kve774@gmail.com

ARCHITECT:

BAEK YOUNG AHN ARCHITECT 388 Airnort Boulevard, Suite 210 Burlingame, CA 94010 650.548.2610 E-Mail: baekahnaia@gmail.com

Contact: Baek Young Ahn, Architect

DRAWING INDEX

ARCHITECTURAL:

- A11 SITE PLANS
- A2.0 DEMOLITION PLANS

A2.1 FLOOR PLANS

PROJECT INFORMATION

1. PROJECT LOCATION:

1041 & 1075 El Camino Real APN: 224-28-036 & 037

CT- Throughfair Commercial

2. SCOPE OF WORK:

REMOVE EXISTING STORAGE SHED.

INTERIOR REMODEL OF THE TWO EXISTING BUILDINGS. BUILD NEW RAMPS & STAIRS.

INSTALL NEW FENCE.

3. ZONING:

4. PROJECT DATA: LOT AREA

8,280 SF (0,19 acre)

FLOOR AREA:

	1041 EL CAMINO	1075 EL CAMINO	STORAGE	TOTAL
MAIN BUILDING	977 SF	1,182 SF	224 SF	2,383 SF
BASEMENT ACCESS	40 SF	53 SF		93 SF
TOTAL	1,017 SF	1,235 SF	224 SF	2,476 SF

	1041 EL CAMINO	1075 EL CAMINO	TOTAL
MAIN BUILDING	977 SF	1,182 SF	2,159 SF
BASEMENT ACCESS	40 SF	53 SF	93 SF
TOTAL	1,017 SF	1,235 SF	2,252 SF

PROPOSED LOT COVERAGE: 27.2%

PARKING: FOUR SPACES TOTAL INCLUDING ONE ACCESSIBLE SPACE

5. OCCUPANCY GROUP:

6. TYPE OF CONSTRUCTION: V-B

7. BUILDING HEIGHT: ONE STORY 1041 El Camino Real: 15'-3"

1075 El Camino Real: 18'-5"

8. FIRE PROTECTION: NO FIRE SPRINKLER SYSTEM

9. APPLICABLE CODES:

2019 EDITION OF

CALIFORNIA BUILDING CODE

CALIFORNIA MECHANICAL CODE CALIFORNIA PLUMBING CODE

CALIFORNIA ELECTRICAL CODE

CALIFORNIA FIRE CODE

CALIFORNIA ENERGY CODE (TITLE 24) CALIFORNIA GREEN BUILDING STANDARDS CODE OTHER APPLICABLE LOCAL CODES AND REGULATIONS

Baek Young Ahn Architect ARCHITECTURE • PLANNING • INTERIOR DESIGN 533 Airport Boulevard, Suite 210, Burlingame, California 9401

VICINITY MAP

PROJECT SITE

Santa Clara Montessori 1041 & 1075 El Camino Real Santa Clara, CA 95050

TITLE SHEET

DESCRIPTION

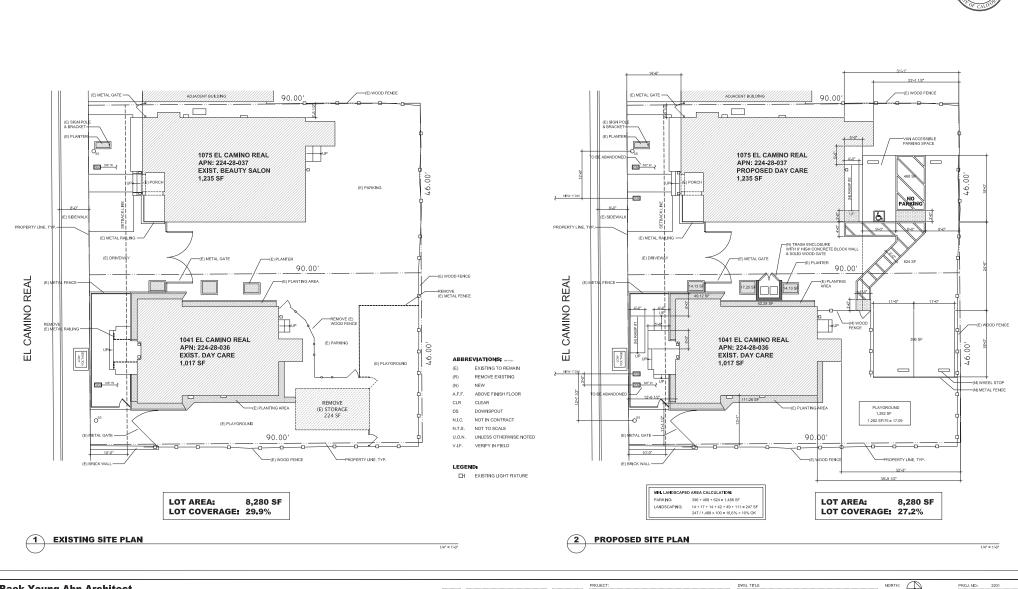
NORTH:	

A0

VIEW OF THE PROPERTY - CITY OF SANTA CLARA PROPERTY REPORT





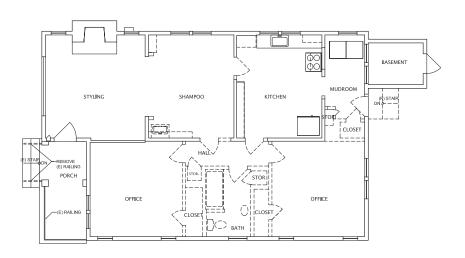


Baek Young Ahn Architect ARCHITECTURE • PLANNING • INTERIOR DESIGN 633 Arport Boulevard, Suite 210, Burlingame, California 94010 6905-48-2810

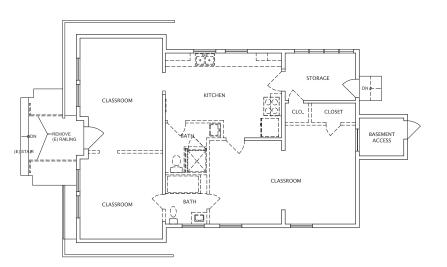
Santa Clara Montessori 1041 & 1075 El Camino Real FOR PLANNING APPROVAL 09-27-22 Santa Clara, CA 95050

SITE PLANS SCALE: 1/8" = 1'-0" DWG. NO:

A1.1



2 DEMOLITION PLAN - 1075 EL CAMINO REAL



1 DEMOLITION PLAN - 1041 EL CAMINO REAL

Baek Young Ahn Architect
ARCHITECTURE • PLANNING • INTERIOR DESIGN
533 Aprot Bouleward, Suize 210, Buringame, California 94010
650.545.2610



EXISTING TO REMAIN REMOVE EXISTING NEW

A.F.F. ABOVE FINISH FLOOR

LEGEND: EXTRADRESSO

EXISTING WALL TO REMAIN ==== EXISTING WALL TO BE REMOVED NEW WALL

EXISTING DOOR TO REMAIN

EXISTING DOOR TO BE REMOVED

FOR PLANNING APPROVAL DESCRIPTION DATE

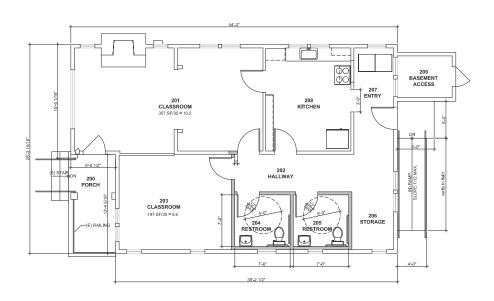
Santa Clara Montessori 1041 & 1075 El Camino Real Santa Clara, CA 95050

DEMOLITION PLANS

SCALE: 1/4" = 1'-0"

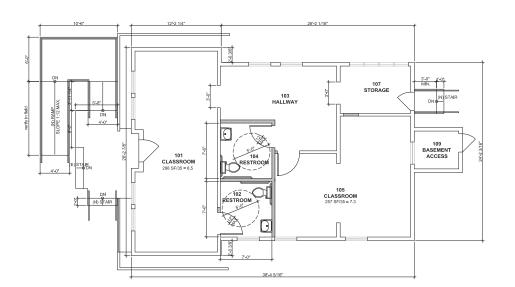
DWG. NO:

A2.0



NO EXTERIOR CHANGE.

2 FLOOR PLAN - 1075 EL CAMINO REAL



NO EXTERIOR CHANGE.

1 FLOOR PLAN - 1041 EL CAMINO REAL

Baek Young Ahn Architect

ARCHITECTURE • PLANNING • INTERIOR DESIGN
853 Apport Boulevard, Suize 210, Burlingame, California 94010
850.548,2810



ABBREVIATIONS:

EXISTING TO REMAIN REMOVE EXISTING

(R) (N)

A.F.F. ABOVE FINISH FLOOR

CLR

LEGEND: EST. SLAVES

EXISTING WALL TO REMAIN □□□□□ EXISTING WALL TO BE REMOVED

NEW WALL

EXISTING DOOR TO REMAIN

NEW DOOR

FOR PLANNING APPROVAL

Santa Clara Montessori 1041 & 1075 El Camino Real Santa Clara, CA 95050

DESCRIPTION

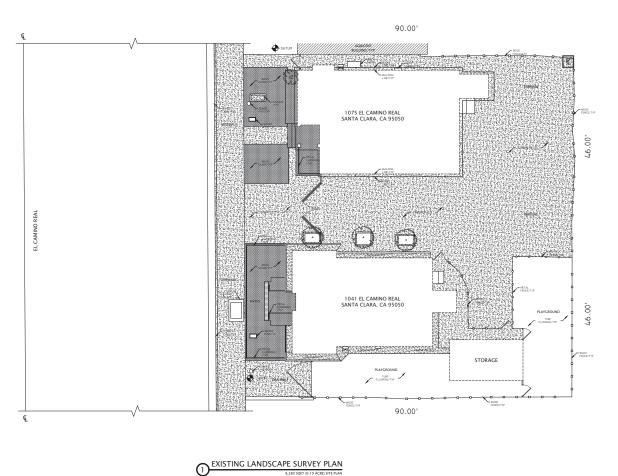
FLOOR PLANS

SCALE: 1/4" = 1'-0"

DWG. NO:

A2.1

DATE



DRAWING SHEET IDENTIFICATION

SITE PLAN FLOOR PLAN FLOOR PLAN REFLECTED CEILING PLAN REFLECTED CEILING PLAN AX-101 AX-102 AX-103 AX-104 AX-105

AX-201 AX-202 EXTERIOR ELEVATIONS EXTERIOR ELEVATIONS

EX-101 EX-102 ELECTRICAL PLAN ELECTRICAL PLAN

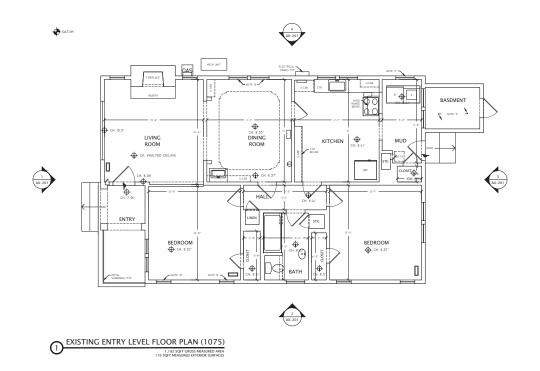


.) THIS IS NOT A LAND SURVEY, PROPERTY LINES ARE NOT DETERMINED. .) PROPERTY LINES ARE COPIED FROM TAX ASSESSOR'S MAP. PLACEMENT ASSUMED.

1041-1075 EL CAMINO REAL SANTA CLARA, CA 95050



EXISTING LANDSCAPE SURVEY



	LEGEND	
0	THERMOSTAT	
	HVAC FLOOR REGISTER	
0	FAN	

NOTE B: WINDOW NOT ACCESSIBLE FROM INTERIOR; CURRENTLY COVERED WITH INTERIOR FINISH. DIMENSIONS TAKEN FROM EXTERIOR ONLY; VERIFY SIZE IN FIELD.

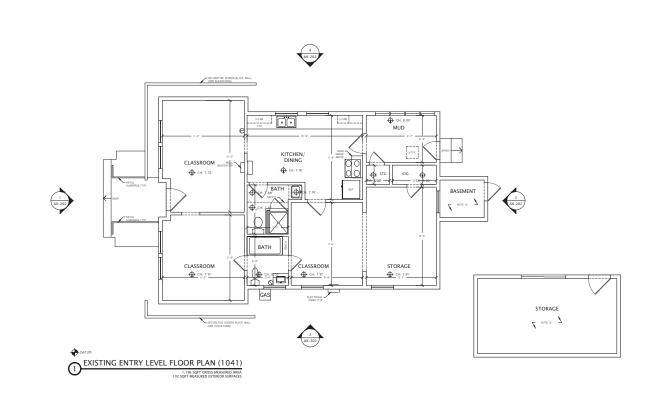
NOTE C: WINDOW NOT ACCESSIBLE FROM EXTERIOR: CURRENTLY COVERED WITH EXTERIOR FINISH. DIMENSIONS TAKEN FROM INTERIOR ONLY; VERIFY SIZE IN FIELD.

1041-1075 EL CAMINO REAL SANTA CLARA, CA 95050

THAT IS CONTRALLY ACCUPTED TO BE SETT. FIGHT IS CONTRALLY ACCUPTED TO BE SETT. FOR USE IN PLANNING, DESIGN, LEASE, AND CENSEAL ASST MANACEMENT, IT SHOULD USED TO DETERMINE EXACT MEASUREMENT SPACES OR ARTIFACTS FOUND HEREIN FOR I PURPOSE. EXTERIOR ELEMENTS HAVE BEEN MEASURED.



EXISTING FLOOR PLAN





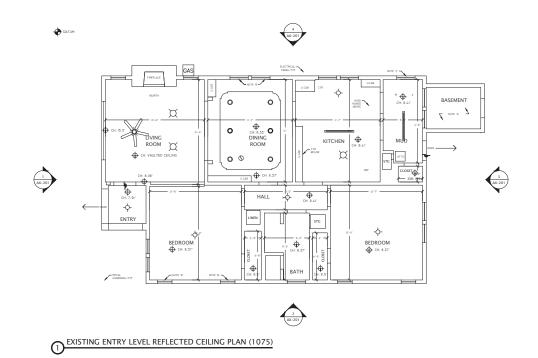
1041-1075 EL CAMINO REAL SANTA CLARA, CA 95050

THIS ISSAIRING BY A KALDRO DE NOT PROPRIET THAT IS CONDALLY ACCEPTED ON BE SUFFER FOR BEEN PARKING, DESIGN, LEASE, AND CENERAL ASSET MANACEMENT, IT SHOULD USED TO DETERMINE EXACT MASSEMENTS SPACES OR ARTERICES FOUND HEREIN FOR A PURPOSE.

EXTERIOR ELEMENTS HAVE BEEN MEASURED A



EXISTING FLOOR PLAN





1041-1075 EL CAMINO REAL SANTA CLARA, CA 95050

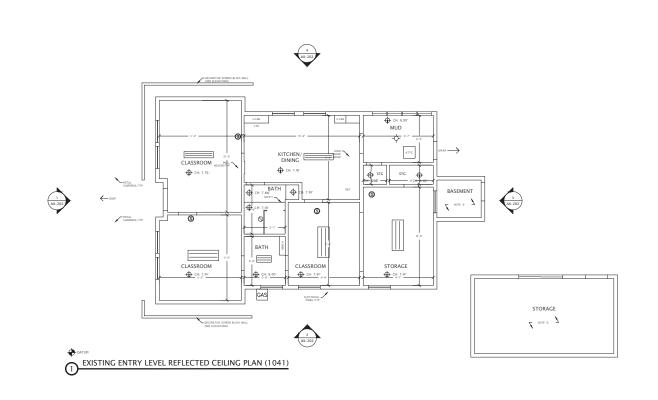
THIS LIRABINED BY A KALDRO DE RIGHE PROPER THAT IS CONDALLY ACCEPTED TO BE SUFF-FOR USE IN PLANNING, DESIGN, LEASE, AND CENSERAL ASSIT MANAGEMENT, IT SHOULD USED TO DETERMINE COACT MEASUREMENT SPACES OR ARTIFACTS FOUND HEREIN FOR A PURPOSE.

DITERIOR ELEMENTS HAVE BEEN MEASURED.



EXISTING REFLECTED CEILING PLAN

REF: 1041=1075SF_SOUT REV: 0 DRAWN BY: DBT SHEET SIZE: 24 SCALE: 1/4"=1 FIELD MEASUR



	LEGEND
0	FAN
-	SURFACE/CLG MOUNT
Ø	HANGING LIGHT
	FLUORESCENT LIGHT

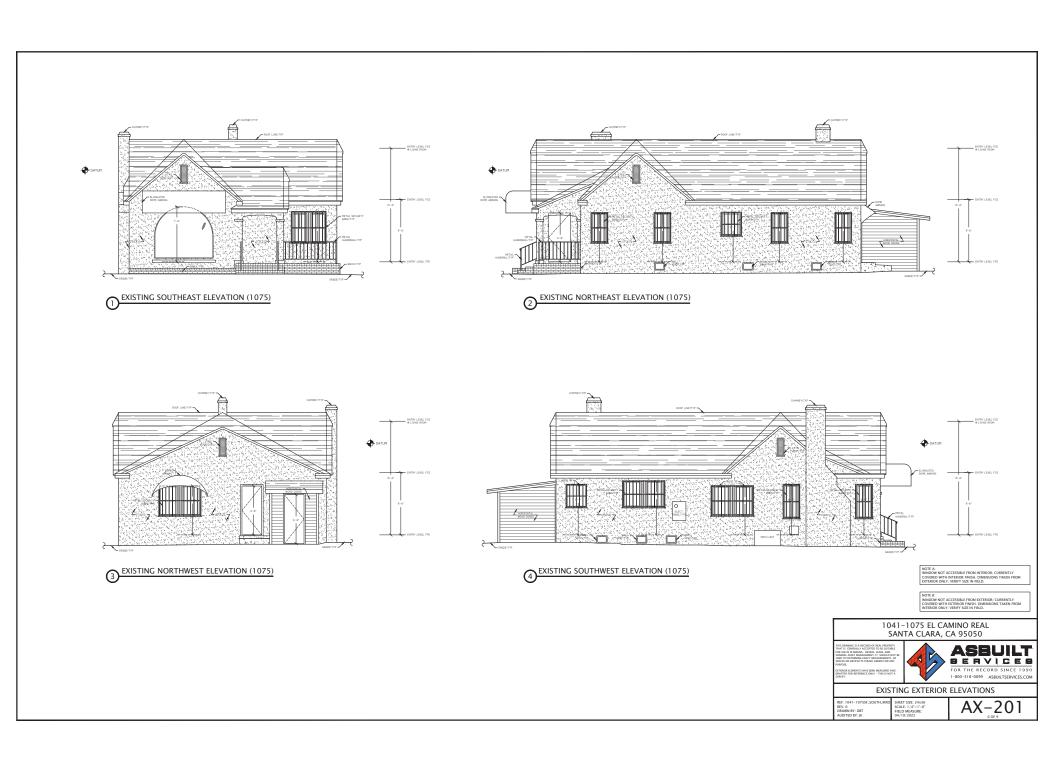
1041-1075 EL CAMINO REAL SANTA CLARA, CA 95050

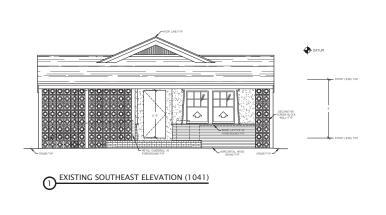
ATTS CENTRALLY ACCEPTED TO BE SUFFACE
RE USE IN PLANNING, DESICN, LEASE, AND
INDRAL ASSET HANALCEMENT. IT SHOULD NO
IED TO DETERMINE EXACT MEASUREMENTS O
ACES OR ARTIFACTS FOUND HEREIN FOR ANY
IRPOSE.
TERROR ELEMENTS HAVE BEEN MEASURED AN

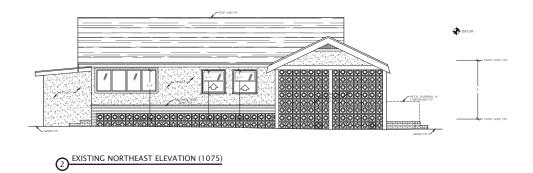


EXISTING REFLECTED CEILING PLAN

REF: 1041=1075SF_SOUTI REV: 0 DRAWN BY: DBT SHEET SIZE: 24x3i SCALE: 1/4"=1"-0 FIELD MEASURE:







CATCH

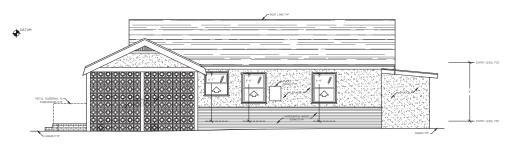
CONTROLLEGG, FE

CATCH

CONTROLLEGG, FE

CONTROLLEGG, FE

3 EXISTING NORTHWEST ELEVATION (1041)



4 EXISTING SOUTHWEST ELEVATION (1041)



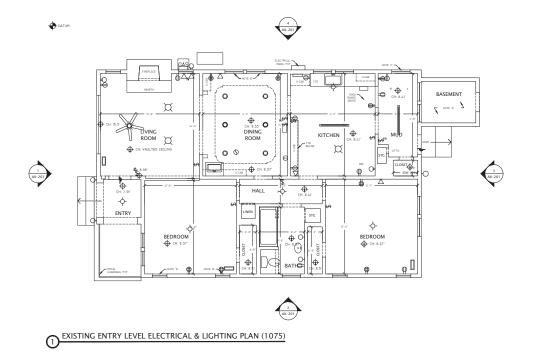
THIS DRAWING BY A ECORD OF ERAL PROPERT THAT IS CENTRALLY ACCEPTED TO BE SILETAD FOR USE IN PRAINING, DESIGN, LEASE, AND CENTRAL ASSET MANACEMENT, IT SHOULD IN USED TO DISTREMINE EXACT MANAGEMENTS SPACES OR ARTEACTS FOUND HEREIN FOR AN PURPOSE.

EXTERIOR ELEMENTS HAVE BEEN MEASURED AN



EXISTING EXTERIOR ELEVATIONS

REF: 1041=1075SF_SC REV: 0 DRAWN BY: DBT SHEET SIZE: 24x3 SCALE: 1/4"=1"-0 FIELD MEASURE:



φ	RECEPTACLE (ON CEILING)
Ŷ	FACE PLATE/JUNCTION BOX (ON CEILING)
0	RECESSED LIGHTING
-ф-	SURFACE/CLG MOUNT
Q.	WALL MOUNT
Ø	HANGING LIGHT
	FLUORESCENT LIGHT
000	VANITY LIGHTING
<₽	FLOOD LIGHT
0	SMOKE DETECTOR
0	FAN
Q	WALL MOUNT
Δ	PHONE JACK
Д,	NETWORK JACK
CBL	CABLE JACK
\$ \$, \$, \$,	SWITCH, \$ - TWO GANG, ETC
φ	RECEPTACLE
P	QUAD RECEPTACLE
φ	220 RECEPTACLE
₽n	GROUND FAULT INTERRUPTER
Q.	FACE PLATE/JUNCTION BOX
¥	CEILING FAN W/LIGHT

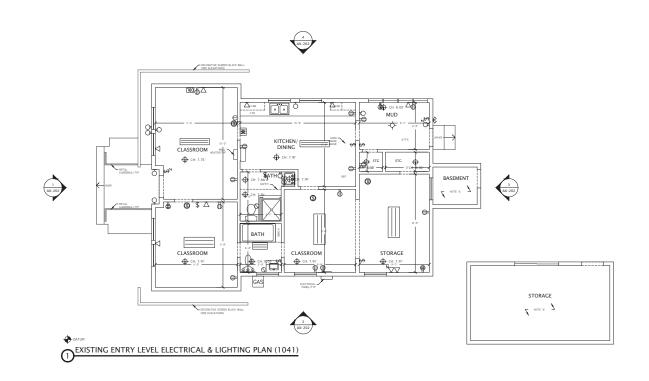
1041-1075 EL CAMINO REAL SANTA CLARA, CA 95050

HAT IS CENERALLY ACCEPTED TO BE SUITABLE
BY USE IN PLANNING, DESICN, LEASE, AND
INDRUL ASSET HANALCEMENT. IT SHOULD NO
IED TO DETERMINE EXACT MEASUREMENTS O
MESS OR ARTIFACTS FOUND HEREIN FOR ANY
IRPOSE.
TERROR ELEMENTS HAVE BEEN MEASURED AN



EXISTING ELECTRICAL & LIGHTING PLAN

REF: 1041=1075SF_SI REV: 0 DRAWN BY: DBT SHEET SIZE: 24x36 SCALE: 1/4"=1"-0" FIELD MEASURE: EX-101



LEGEND	
Φ	RECEPTACLE (ON CEILING)
Q.	FACE PLATE/JUNCTION BOX (ON CEILING)
0	RECESSED LIGHTING
-ф-	SURFACE/CLG MOUNT
Ω	WALL MOUNT
Ø	HANGING LIGHT
	FLUORESCENT LIGHT
000	VANITY LIGHTING
₩.	FLOOD LIGHT
0	SMOKE DETECTOR
0	FAN
Q	WALL MOUNT
Δ	PHONE JACK
Д,	NETWORK JACK
CBL	CABLE JACK
\$ \$ \$ \$	SWITCH, \$ - TWO GANG, ETC
φ	RECEPTACLE
•	QUAD RECEPTACLE
Φ	220 RECEPTACLE
₽.	GROUND FAULT INTERRUPTER
Q.	FACE PLATE/JUNCTION BOX
X	CEILING FAN W/LIGHT

1041-1075 EL CAMINO REAL SANTA CLARA, CA 95050

ATTS CENTRALLY ACCEPTED TO BE SUFFACE
RE USE IN PLANNING, DESICN, LEASE, AND
INDRAL ASSET HANALCEMENT. IT SHOULD NO
IED TO DETERMINE EXACT MEASUREMENTS O
ACES OR ARTIFACTS FOUND HEREIN FOR ANY
IRPOSE.
TERROR ELEMENTS HAVE BEEN MEASURED AN



EXISTING ELECTRICAL & LIGHTING PLAN

REF: 1041-1075SF, REV: 0 DRAWN BY: DBT SHEET SIZE: 24x3 SCALE: 1/4"=1'-0 FIELD MEASURE: 04/19/2022 EX-102