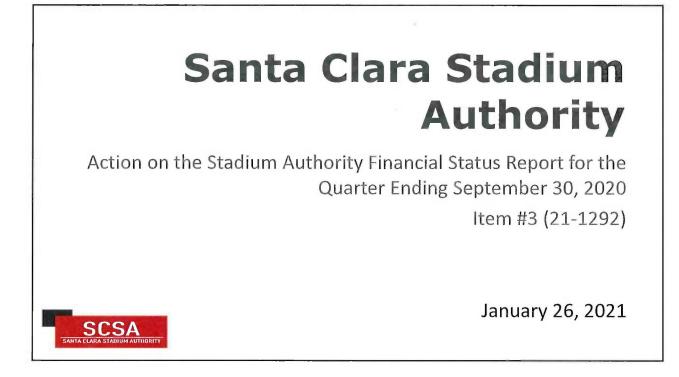
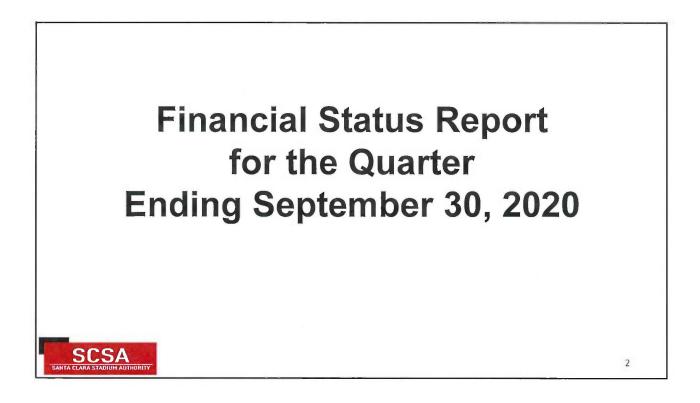
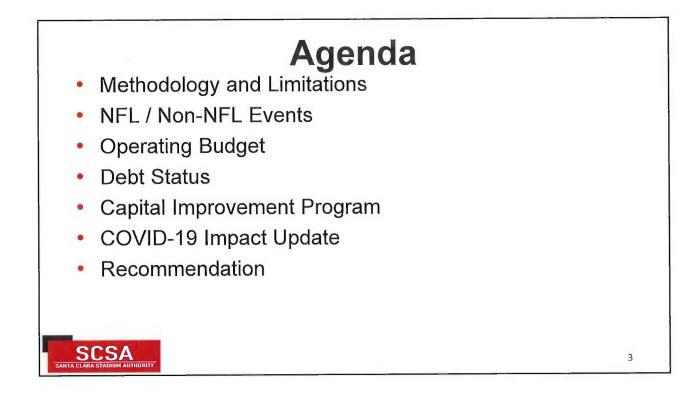
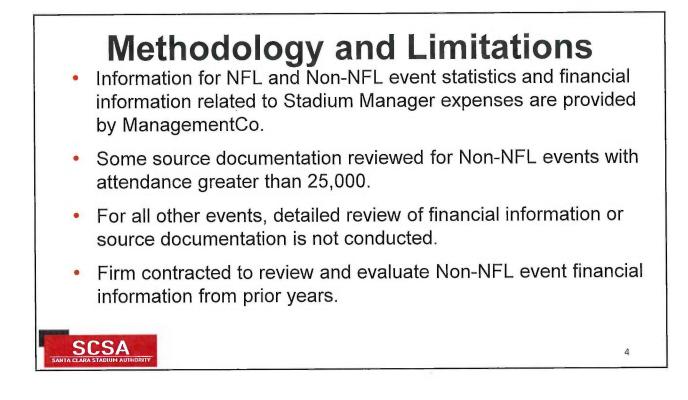
1/26/21

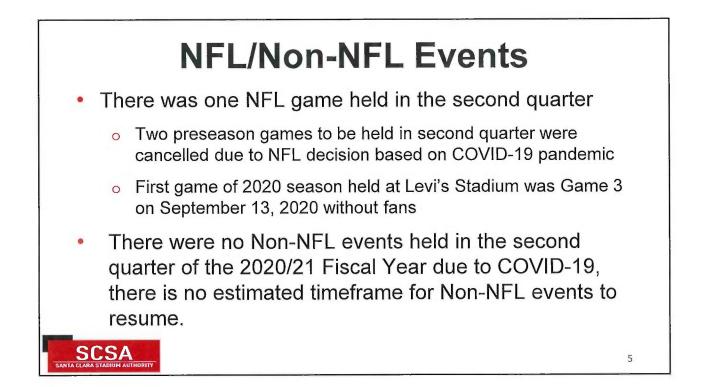


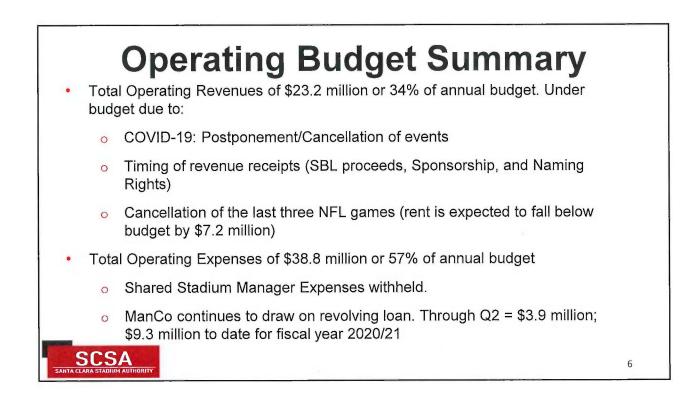


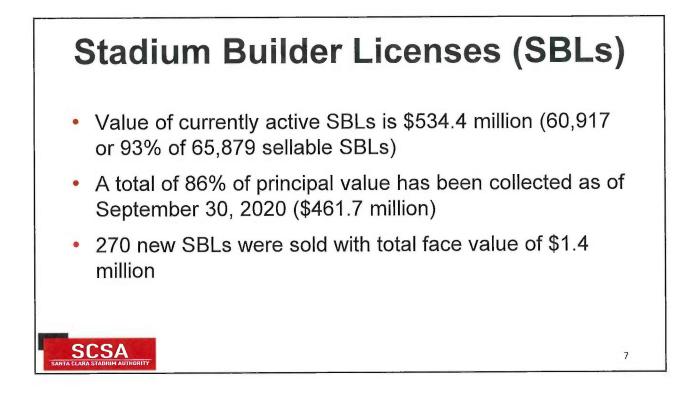
1



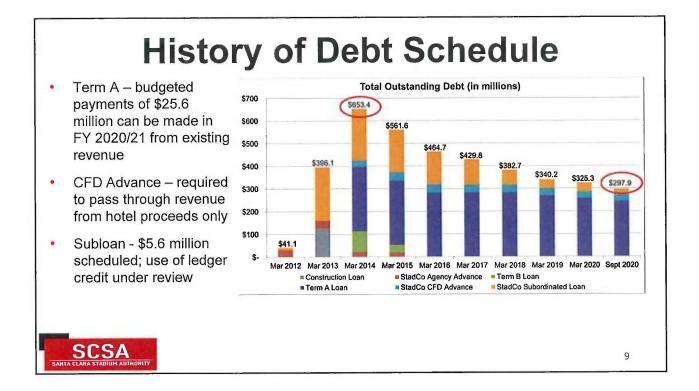


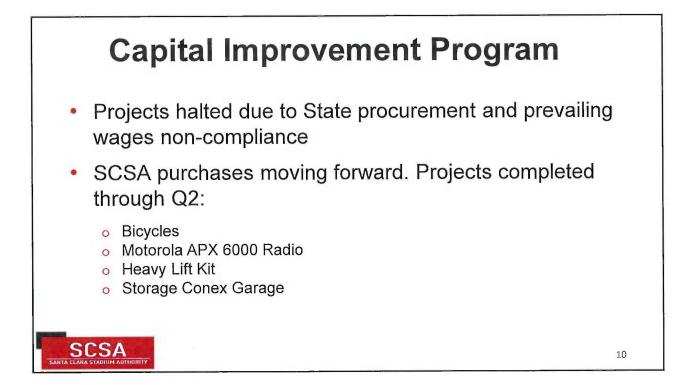






Beginning		Fund - Accrual		Ending	
Fiscal Year	Balance	Revenue	Expenses	Balance	
2014/15	\$ -	\$ 715,770	\$ 714,028		
2015/16	1,742	1,238,542	699,129	541,155	
2016/17	541,155	1,164,698	1,209,342	496,511	
2017/18	496,511	768,564	-	1,265,07	
2018/19	1,265,075	796,294	101,267	1,960,102	
2019/20	1,960,102	367,748	-	2,327,850	
2020/21	2,327,850	-	-	2,327,850	
onary fund	\$2.3 million previously u afety thresho		NFL publ	ic safety o	





	/ID-19 Impact	2020/21 Impact	
Revenue Loss			
NFL Ticket Sur	sharge	\$ 8,665,000	
Net Revenues f	rom Non-NFL Events	1,500,000	
Facility Rent (3	games)	7,428,600	
Non-NFL Event	Ticket Surcharge	572,000	
Total Revenue L	055	5 18,165,600	
Solutions/Saving	IS		
Shared Stadiun	n Manager Expenses	5 2,443,000	
SBL Sales & S	ervice and SBL Holder Buffet	1,518,000	
Discretionary F	und Expense	250,000	
Utilities		333,000	
••••••	Tenant Improvements	73,000	
	ancy Savings (SCSA)	1,915,000	
Other Expenses		405,000	
	r Credit/Operating Reserve <sup>(1)</sup>	11,228,600	
Total Solutions		\$ 18,165,600	

		FY	20/21 Rent	Re	ent Received		
<b>Receipt Month</b>	Lease Month	S	Schedule		To-date	<b>Receipt Date</b>	
March 2020	April 2020	\$	1,376,000	\$	1,375,667	3/16/2020	
April 2020	May 2020		1,376,000		1,376,000	4/15/2020	
May 2020	June 2020		1,376,000		1,376,000	5/15/2020	
June 2020	July 2020		1,376,000		1,376,000	6/15/2020	
July 2020	August 2020		1,376,000		1,376,000	7/15/2020	
August 2020	September 2020		2,751,000		-		
September 2020	October 2020		2,751,000		5,502,333	9/15/2020	
October 2020	November 2020		2,751,000		2,751,000	10/15/2020	
November 2020	December 2020		2,751,000		2,751,000	11/16/2020	
December 2020	January 2021		2,751,000		-		
January 2021	February 2021		2,751,000		-		
February 2021 March	March 2021		1,376,000		-		
	Total	\$	24,762,000	\$	17,884,000		

